

FHP-17-01-T-S FHP-12-02-T-S **FHP SERIES**

(3.96 mm) .156"

POWER SOCKETS

SPECIFICATIONS

For complete specifications and recommended PCB layouts see www.samtec.com?FHP

Insulator Material:

Black LCP
Contact Material:

Plating:

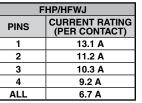
Sn over 50 μ" (1.27 μm) Ni Operating Temp Range: -55 °C to +105 °C Insertion Depth: (3.57 mm) .140" to (8.76 mm) .345" or pass-through from top Wiping Distance:

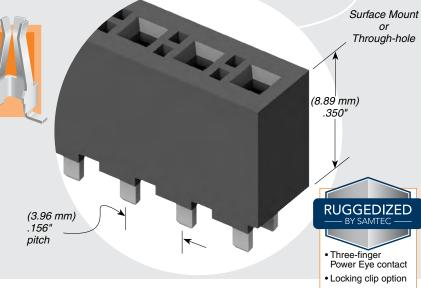
(0.38 mm) .015"
Standard Creepage:
(1.74 mm) .069" (without -LC)
(0.89 mm) .035" (with -LC) Standard Clearance: (1.39 mm) .055" (without -LC) (0.59 mm) .023" (with -LC) RoHS Compliant:

Mates with: FWJ, HFWJ.

JW







PROCESSING

Lead-Free Solderable:

SMT Lead Coplanarity:

(0.10 mm) .004" max

RECOGNITIONS

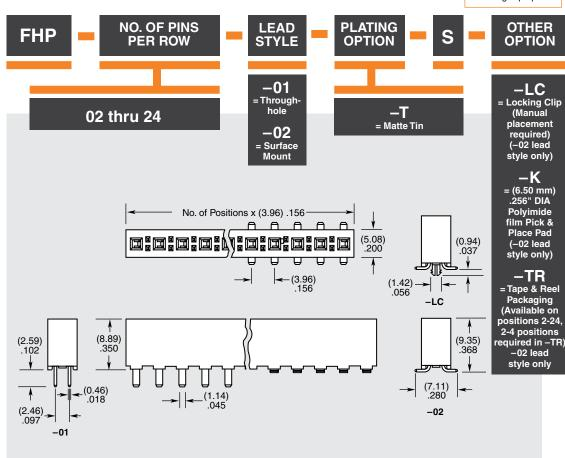
For complete scope of recognitions see www.samtec.com/quality



ALSO AVAILABLE (MOQ Required)

- · Alignment pins
- Increased creepage and clearance with the removal of contacts

Contact Samtec.



Note: Some lengths, styles and options are non-standard, non-returnable.